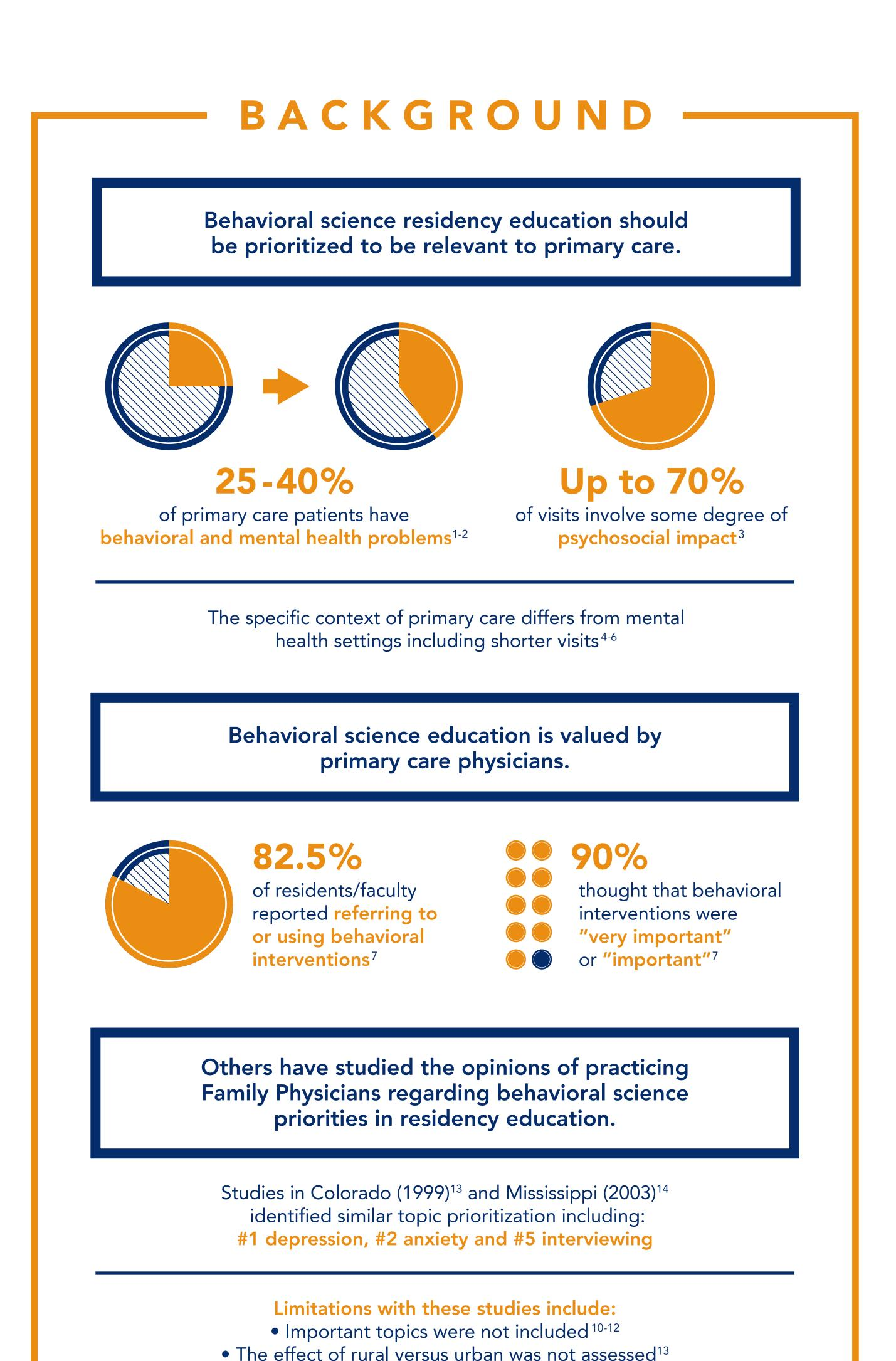
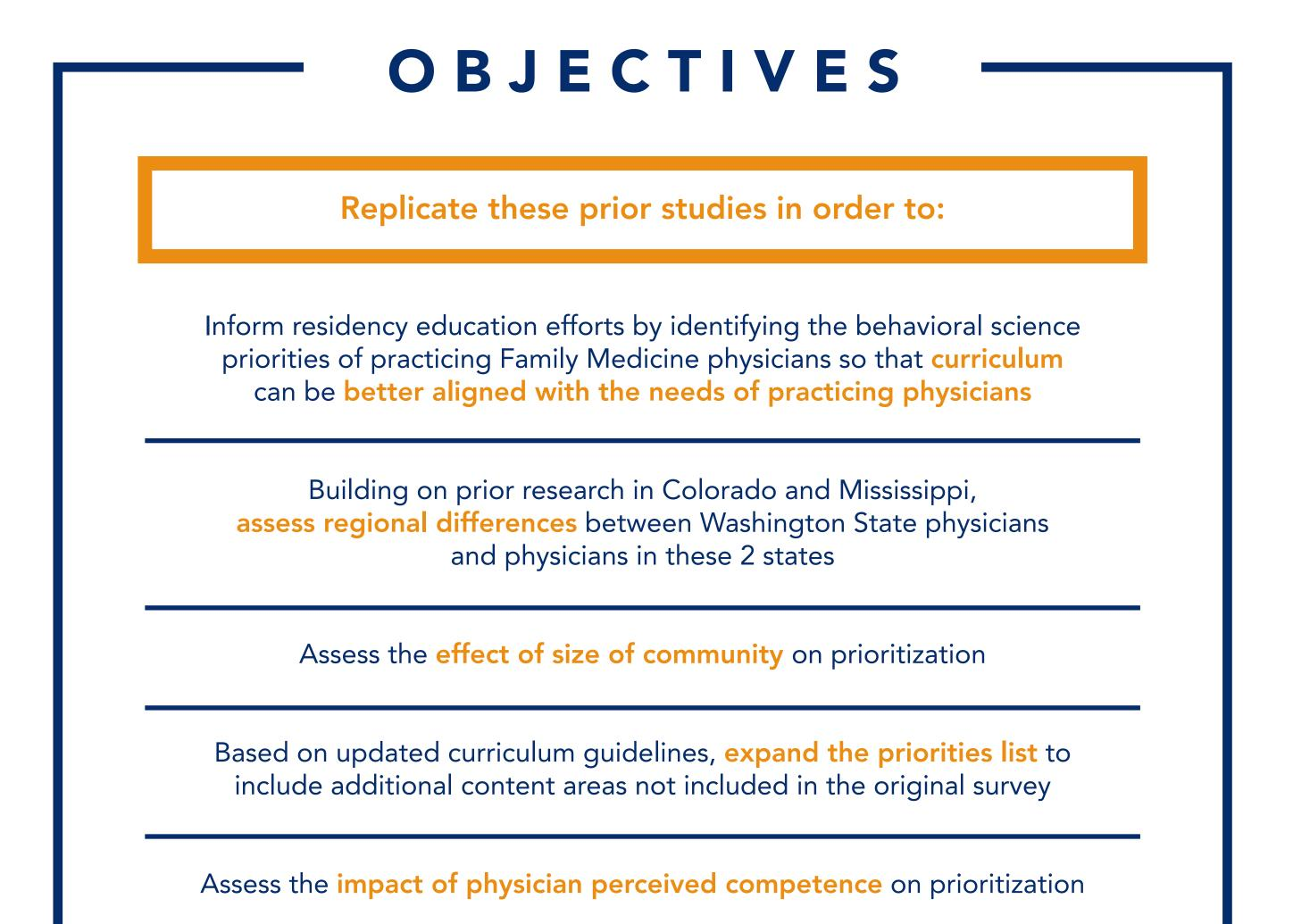
Behavioral Science Residency Education Priorities: The Perspective of Practicing Family Physicians

Richard L. Brandt-Kreutz, MA, MSW; Kyle Ferguson, PHD; Devin Sawyer, MD • St. Peter Family Medicine Residency Program, Olympia WA





• Physician competence was not assessed 14-15

Participants

2170 practicing family physicians in Washington State identified as "active members" of the Washington **Academy of Family Physicians (WAFP)** were sent the survey via e-mail

Procedure

The study was determined "exempt" by the Spokane, WA IRB

An initial e-mail request from the WAFP President and two additional reminders were sent out 2 weeks apart

Instrument

On a 4-point scale (1=Lo, 4=Hi) respondents rated behavioral science topics according to the priority to be given in residency education and the respondent's competence in each topic

> Original survey was modified to include:

27 of the original 28 behavioral science topics 8 additional topics were added

for a total of 35 topics

In addition to the original demographic and practice data:

 Two additional options (psychologist and PharmD) regarding behaviorist in the practice were included Size of the physician's community was included

Data Analysis

Data were analyzed using both descriptive and inferential methods using SPSS statistical software



14% RESPONSE RATE 2270 surveys e-mailed • 370 replied • 326 completed both scales

Respondent demographics and practice information (N=326)

Gender	54% male
Years in practice (post-internship/residency)	17.91 years (SD = 10.95)
Average number of pts seen per ½ day of clinic	9.94 (SD = 3.96)
Behaviorist/Pharmacist present in your practice	
Health/Patient Educator	26.71%
Mental Health Therapist	37.26%
Social Worker	34.18%
Psychologist	21.38%
PharmD	35.58%
Patient payment type	
Fee-for-service (indemnity plans)	30.07% (SD = 24.88)
Managed care (HMOs, PPOs, capitated contracts)	30.54% (SD = 26.94)
Other (Medicaid, Medicare, self-pay, indigent)	43.99% (SD = 26.55)
Size of Community	
Less than 30,000	22%
30,000 to 75,000	16%
75,000 to 150,000	21%
150,000 to 500,000	21%
500,000 to 1 million	12%
More than 1 million	8%

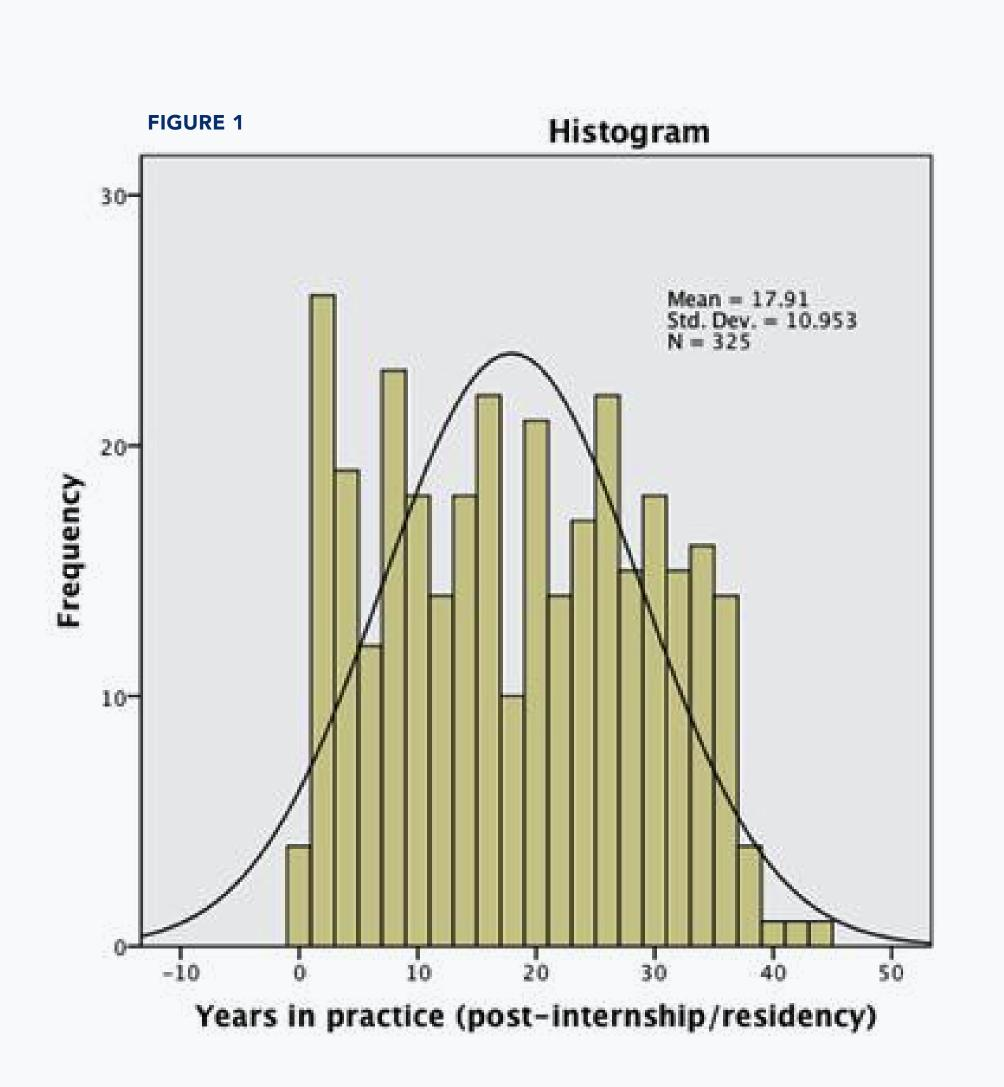
Mean

PERCENTAGE OF MALES (46%) SIGNIFICANTLY DIFFERENT

from the population (53.4% males) $[\chi 2 (df = 1) = 7.248, 0.0071]$ However, no significant difference found between male/female priority ratings t(318) = -1.402, p = .162

YEARS OF EXPERIENCE

RANGED WIDELY FROM <1 YEAR TO 44 YEARS (M = 17.91, SD = 10.95) and was positively skewed (Figure 1 below)



PRIORITY RATINGS AND COMPETENCE

ratings (r = .432, p = .000) (Figure 2 below)

Scatterplot for Priority Versus Competence Ratings R² Linear = 0.187 **Competence Ratings**

SMALL RELATIONSHIP BETWEEN YEARS OF PRACTICE AND PERCEIVED COMPETENCE RATINGS

(r = .117, n = 324, p = .035)

NO OTHER SIGNIFICANT DIFFERENCES between mean ratings and other demographic and practice variables

> AVERAGE PRIORITY RATINGS of the present study ranged between 3.65 (DEPRESSION) TO 2.31 (ENURESIS/ENCOPRESIS)

5 OUT OF 8 TOPICS that were added to the present study WERE RANKED IN THE TOP HALF (1-16 out of 35) including Well Child Skills, Psychopharmacology, Chronic Mental Illness, Mood Disorders and Cognitive Disorders

SPIRITUALITY AND MEDICINE RANKED AT THE BOTTOM (34/35)

COMMON PSYCHIATRIC PROBLEMS RANKED HIGH (e.g., depression (1/35) and anxiety 3/35)

 However, OVER 60% OF PSYCHIATRIC TOPICS were rated in the **BOTTOM HALF** in the present and prior studies

TOP 13 TOPICS ARE IDENTICAL between the studies (table 2 below)

Priority Ranking Top 13 out of 27 Topics	Rank Order	2003 Rank Order	Rank Order
1. Depression	1	1	1
2. Anxiety	2	2	3
3. Lifestyle Counseling	3	6	4
4. Headaches	4	4	13
5. Difficult Patients	5	7	10
6. Interviewing	5	5	2
7. Stress-related Disorders	5	9	11
8. Geriatrics	8	3	6
9. Physician Well-Being	9	12	12
10. Patient Education	10	13	5
11. Chronic Pain	11	7	6
12. Substance Abuse	12	10	9
13. Death and Dying	13	10	8

Family Medicine physicians in **Washington State** rated topic priority similar to Colorado⁸ and Mississippi⁹











Difficult Patients, Physician Well-Being, Patient Education and Death and Dying

Important topics were added to the present study

• Well Child Skills ranked #5/35. This is not surprising given that Family physicians provide 16-26% of visits with children¹⁹

Physicians with higher perceived competence in behavioral medicine are likely to value behavioral science and give it greater priority in residency curriculum¹⁴⁻¹⁵

Spirituality and medicine may be less important despite gaining interest in recent years¹⁶

Curriculum should give higher priority to common psychiatric topics including, depression, anxiety and substance abuse¹⁷⁻¹⁸ and worry less about teaching less common topics such as, enuresis/encopresis, eating disorders and psychotic disorders

LIMITATIONS 7

Response rate was low (14%) and not representative when compared to the total population male/female numbers

> Comparability with the two prior studies is reduced by differences including:

 Paper versus e-mail survey One original survey question not included in the present instrument Greater number of years between surveys with the present study (11 versus 4 years between 2 prior studies)

